

New Haven \* Milford \* Woodbridge \* Branford \* Old Saybrook

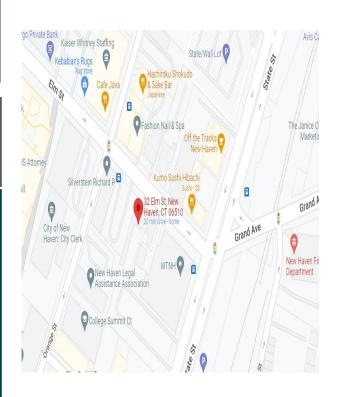
# MULTIPLE OFFICE SPACES AVAILABLE FOR LEASE 32 Elm St, New Haven, CT 06510



## 700-750 +/- SF OFFICE MULTIPLE FLOOR PLANS AVAILABLE

Available from \$1,100/mo + Util. - \$1,300/mo + Util.

- Floor plans w/ ensuite bathroom and kitchenette
- HC accessible with elevator
- Walking distance to New Haven City Hall & Courthouses
- Perfect for individual professional
- Abundant natural light



Houlihan Lawrence Wareck D'Ostilio
New Haven \* Milford \* Woodbridge \* Branford \* Old Saybrook



## New Haven \* Milford \* Woodbridge \* Branford \* Old Saybrook

## **Property Information**

Total Building SF	11,283 SF
Available SF	700 +/- SF
Year Built	1900
Ceiling Height	10' +/-
City Water/Well	City Water
City Sewer/Septic	City Sewer
Loading Dock	0
Overhead Door	0
Construction	Clapboard
HVAC	Hot Water/Gas/Central A/C
Electric	TBD
Column Spacing	N/A
# of Floors	3
Roof	Asphalt Shingle
Parking	Paved Parking Lot
Zoning	BD
Environmental	NA
Assessment	\$1,029,210
Taxes	\$43,114
Taxes / SF	\$3.82 incl in rent

## 32 Elm St, New Haven, CT 06510

#### Comments:

700 - 750 +/- SF Professional Office spaces Available FOR LEASE. 1ST FL, 2ND FL, & Lower Level available. In a classic Colonial style building, located in busy downtown New Haven. Some floor plans offer an ensuite kitchenette and all offer a private bathroom. Walking distance to New Haven City Hall and all Courthouses. Perfect for individual Attorney, or any other professional. Abundant natural light.

Ken Ginsberg Broker (203) 376-6266 ken@kngrealty.com

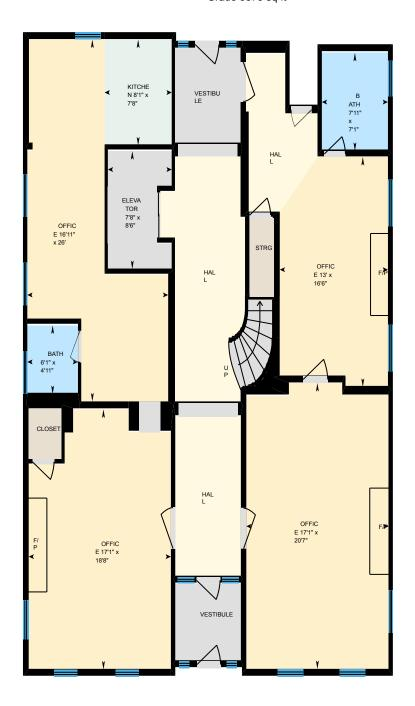
174 Cherry Street Milford CT 06460 (203) 701-4848

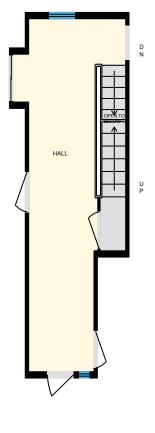


This document has been prepared by HLWD Commercial for advertising and general information only. HLWD Commercial makes no guarantees, representations or warranties of any kind, expressed or implied, regarding the information including, but not limited to, warranties of content, accuracy and reliability. Any interested party should undertake their own inquiries as to the accuracy of the information. HLWD Commercial excludes unequivocally all inferred or implied terms, conditions and warranties arising out of this document and excludes all liability for loss and damages arising there from. This publication is the copyrighted property of HLWD Commercial and/or its licensor(s). ©2018. All rights reserved.

Houlihan Lawrence Wareck D'Ostilio
New Haven \* Milford \* Woodbridge \* Branford \* Old Saybrook

Haven, CT
Main Building: Total Exterior Area Above
Grade 3873 sq ft







1st Floor Exterior Area 2014 sq ft



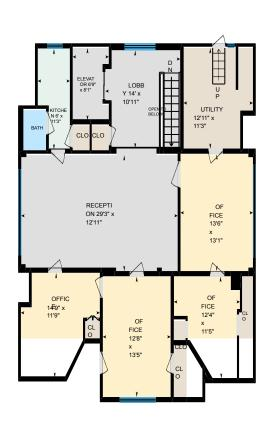
2nd Floor Exterior Area 303 sq ft

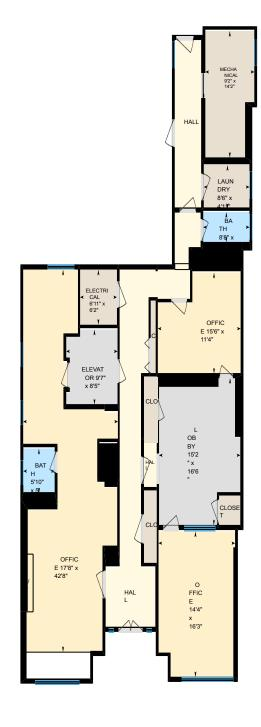


PREPARED: Jul, 2020



Haven, CT
Main Building: Total Exterior Area Above
Grade 3873 sq ft







3rd Floor Exterior Area 1556 sq ft

Basement (Below Grade) Exterior Area 2191 sq ft



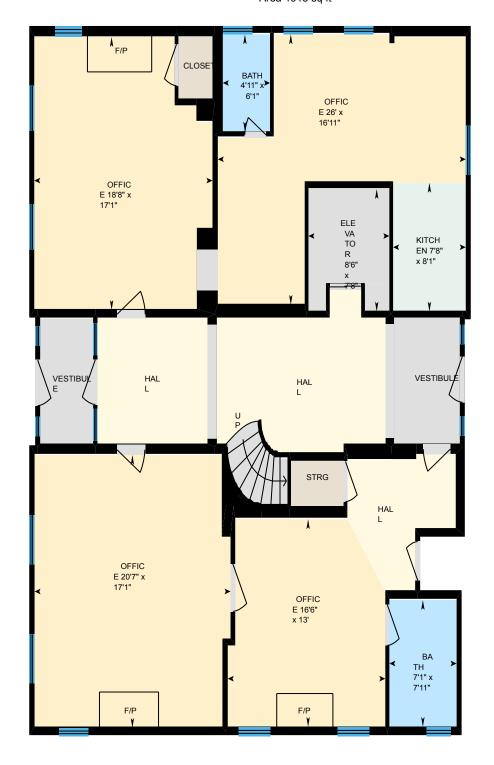


PREPARED: Jul, 2020



## Haven, CT

1st Floor Total Exterior Area 2014 sq ft Total Interior Area 1915 sq ft

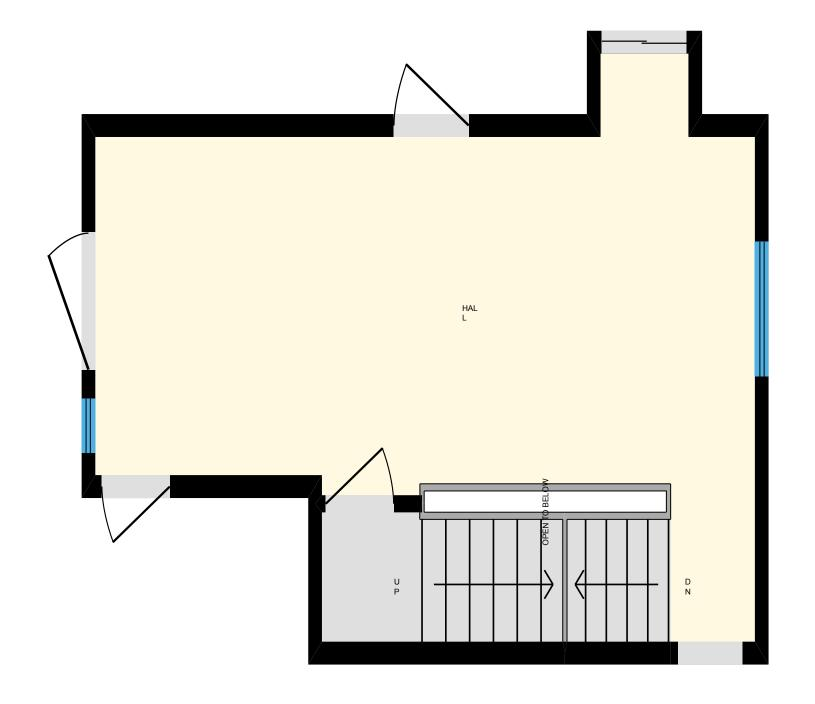


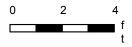




## Haven, CT

2nd Floor Total Exterior Area 303 sq ft Total Interior Area 261 sq ft





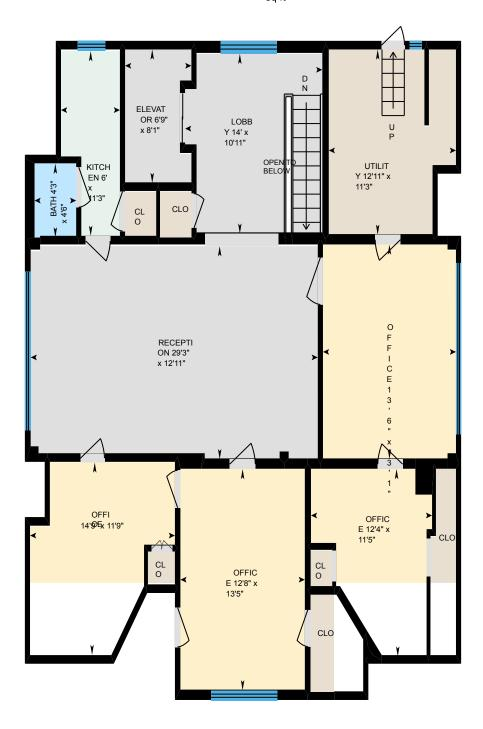






### Haven, CT 3rd Floor

Total Exterior Area 1556 sq ft Total Interior Area 1460 sq ft







## Haven, CT

Baseme nt Total Exterior Area 2191 sq ft Total Interior Area 2062 sq ft





PREPARED: Jul, 2020





## 32 Elm St, New Haven, CT

#### **Property Details**

#### **Room Measurements**

Only major rooms are listed. Some listed rooms may be excluded from total interior floor area (e.g. garage). Room dimensions are largest length and width; parts of room may be smaller. Room area is not always equal to product of length and width.

#### **Main Building**

1ST FLOOR

Bath: 6'1" x

4'11"

Bath: 7'11" x

7'1"

Elevator: 7'8"

x 8'6"

Kitchen: 8'1" x

7'8"

Office: 16'11"

x 26'

Office: 13' x

16'6"

Office: 17'1" x

20'7"

3ROFFELOPR'X

B&R: 4'3" x 4'6"

Elevator: 6'9" x

8'1"

Kitchen: 6' x 11'3"

Lobby: 14' x 10'11"

Office: 14'9" x

11'9"

Office: 12'4" x

11'5"

Office: 13'6" x

13'1"

Office: 12'8" x

13'5"

Reception: 29'3" x

12'11"

Utility: 12'11" x

BASEMENT

Bath: 5'10" x 5'

Bath: 8'8" x 3'5"

Electrical: 6'11"

x 6'2"

Elevator: 9'7" x

8'5"

#### Floor Area Information

For explanation of floor area calculations and method of measurement please see <a href="https://youriguide.com/measure/">https://youriguide.com/measure/</a>. All displayed floor areas are rounded to nearest integer. Total area is computed before rounding and may not equal to sum of displayed floor areas.

#### **Main Building**

1ST FLOOR

Interior Area: 1915 sq ft

Perimeter Wall Length:

189 ft Perimeter Wall

Thickness: 6.3 in

Exterior Area: 2014 sq ft

#### 2ND FLOOR

Interior Area: 261 sq

ft Excluded Area: 5

sq ft Perimeter Wall

Length: 80 ft

Perimeter Wall Thickness: 6.3 in

Exterior Area: 303 sq ft

#### 3RD FLOOR

Interior Area: 1460 sq ft

Excluded Area: 5 sq ft

Perimeter Wall Length:

182 ft Perimeter Wall

Thickness: 6.3 in

Exterior Area: 1556 sq ft

#### **BASEMENT (Below**

Grade) Interior Area:

2062 sq ft Perimeter

Wall Length: 244 ft

Perimeter Wall

Thickness: 6.3 in

Exterior Area: 2191 sq ft



# 32 Elm St, New Haven, CT

#### **Property Details**

#### Room Measurements

Laundry: 8'6" x

4'11"

Lobby: 15'2" x

16'6"

Mechanical: 9'2" x

14'2"

Office: 17'8" x

42'8"

Office: 14'4" x

16'3"

Office: 15'6" x

11'4"

Floor Area Information

**Total Above Grade Floor** 

Area Main Building

Interior: 3636 sq ft Main Building Excluded: 9 sq ft **Main Building Exterior:** 

3873 sq ft

